Uploading Activities & Course Materials

Instructions for Tenure-Track Faculty

Check your Interfolio Dashboard



Check Your SCU Interfolio Dashboard

After you login, "Santa Clara University" should appear in the upper bar, and your screen should look like this. If it doesn't, you may be logged in to another Interfolio account. Contact Katie Williams (kfwilliams@scu.edu) to help you troubleshoot.

Confirm Your Personal Information

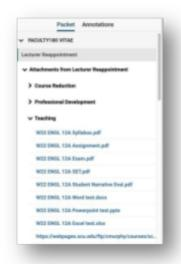


Click **Profile** in the left sidebar. Check to make sure your personal information, current position, education, professional licensures & certifications, and (professional) membership(s) are correct. Be sure to complete the highlighted areas.

Add Your Activities

Add activities from the review period to the relevant activity categories. You don't have to wait for your FAR or review to be due; you can enter materials incrementally as you go.

For all faculty, activities will include, for each course listed in the Teaching category, your syllabus, student evaluations, peer evaluations (if you have them) and sample course materials for each course.



When your "case" is built for review, your uploaded files will be listed by course in reverse chronological order, following your course list in the Teaching section. Since there will be a lot of these documents, we recommend titling your teaching materials as follows, to help evaluators locate documents:

Term/Year AREA # Type

You can see what this might look like in the image to the left. Notice that any links you add cannot be retitled, and only the first part of the URL is visible. Your reviewer might not know what this link is. We therefore recommend that, if you choose to include links to online materials, you add the links in a Word document that you upload in the "Other Teaching" or "Personal Statement" area, as a kind of guide for your reviewers

There are many other activities categories, and you will not have, and do not need to have, files and entries for each one. Consult your department chair, your mentor, a senior colleague in your rank, or your department scholarship, teaching, and/or service standards (if your department has them) to identify what evidence matters most for faculty review.

The bold elements below are *required* for various processes; as to what evidence to supply for "superior teaching," "professional activity," and "service contributions," suggestions are offered below.

Teaching Materials

- Teaching
 For each listed section, syllabus, student
 (= department) evaluations (you may choose
 whether to upload SET results for Winter,
 Spring and Summer 2020), peer evaluation (if
 available), significant assignments and
 exams, and any other information related to the
 quality of teaching. This guide shows you how to
 download files from Camino.
- Other Teaching / Mentoring / Advising Load / Grants External / Grants Internal Include in "Other Teaching" contributions to the student learning environment, as well as any inresidence programs, short courses, workshops, conferences, or other programs in which you participated that were designed to update your pedagogy or course delivery skills. If you received internal or external grants related to teaching, list those in the Grants section.

Note: For multi-year evaluations, such as MPR, tenure and promotion, the Provost's Office will provide a summary of your SET results for the period under review. The summary will not include results for Winter, Spring or Summer 2020. If you choose to supply those results in a summary form, upload them to "Other Teaching" (here are guides for creating them).

Faculty Activities Reports (FARs)

Historical FARs & FAR Evaluation Letters Upload these from your records.

Scholarship and/or Creative Activity

Scholarly Contributions and Creative
Productions / Scholarly Plans
List all publications, conference presentations, and
creative productions here, as well as projects and
plans underway.

Grants - External / Grants - Internal If you received any external or internal grants related to your scholarship of discovery, list those here. (This category may also be used for scholarship of teaching).

Professional Development
List here any in-residence programs, short
courses, workshops, conferences, or other
programs in which you participated that were
designed to bring faculty up-to-date in your
discipline.

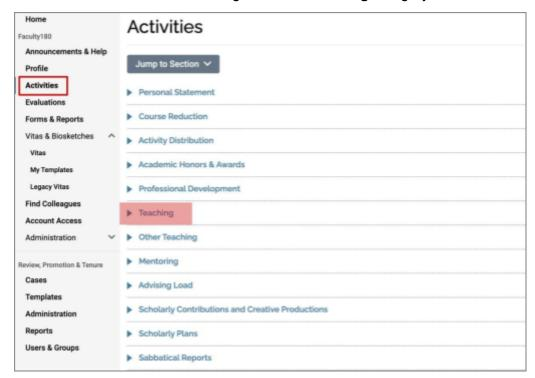
Service

University, School, or Department Service / Major Professional Service / Major Community Service / Administrative Service

You may not fill out every field, but the term, title, responsibility/role, # of average hours, and some comments will help your reviewers assess the significance of your service contributions. You may attach a file to any entry, but do not need to.

For a step-by-step guide to uploading Teaching Activities, see the next page.

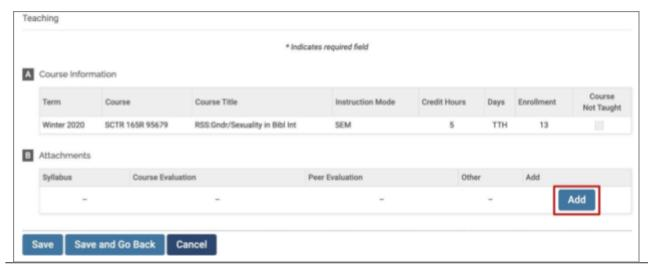
Under the **Activities** section, navigate to the **Teaching** category.



Click on the **pencil icon** to the corresponding class.

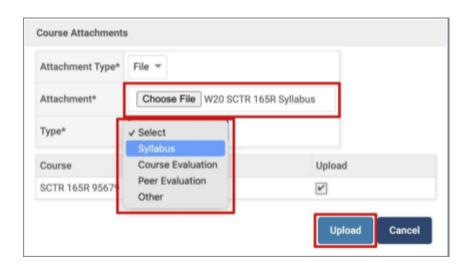


Click the Add button



Select the **Browse** button to find the document on your computer. From the **Type** drop-down menu, select the type of document (Syllabus, Course Evaluation [i.e., student evaluations], Peer Evaluation [if you have one], Other [for assignments, exams, etc.). Click the **Upload** button.

Course Evaluation: Narrative and Numerical Evaluations go here. **Peer Evaluation**: Fellow peer coming into your classroom to evaluate your teaching.



Click the **Add** button to repeat the process. Save occasionally to be sure your uploads are saved. When you're done, click the **Save and Go Back** button to return to the main screen.

