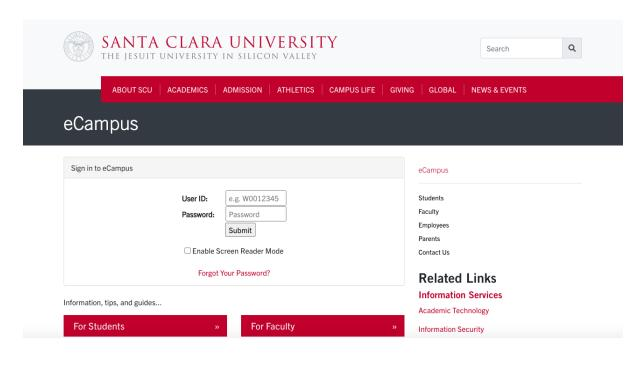
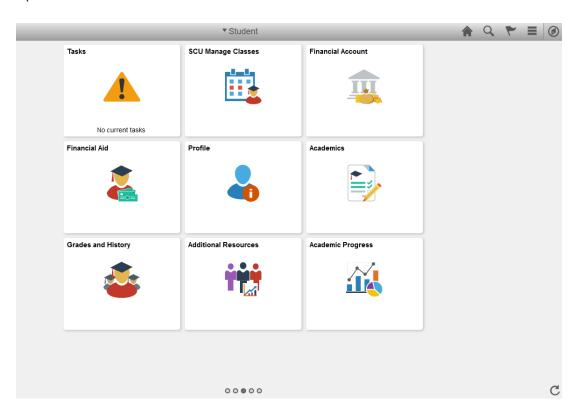
Instructions to Locate eCampus Registration Appointment

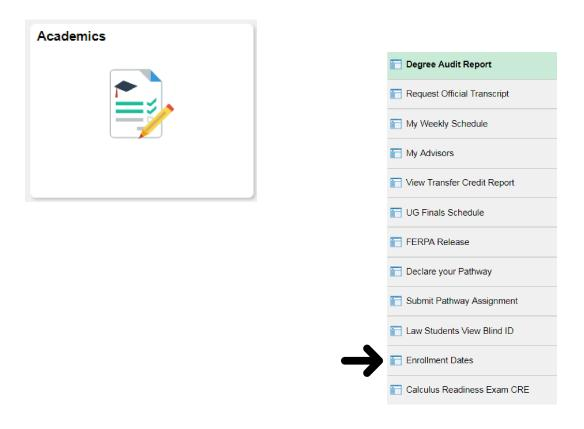
Step 1: Login to ecampus.



Step 2: Select the "Academics" tile



Step 3: Under the "Academics" tile, select the "Enrollment Dates" tab



Step 4: Select the appropriate term to view your registration date and time.

	Term	Career	Institution
0	Fall 2020	Graduate Business	Santa Clara University
0	Winter 2021	Graduate Business	Santa Clara University
0	Spring 2021	Graduate Business	Santa Clara University
0	Fall 2021	Graduate Business	Santa Clara University
0	Winter 2022	Graduate Business	Santa Clara University

After selecting the appropriate term, the next screen will give you your enrollment date and time.